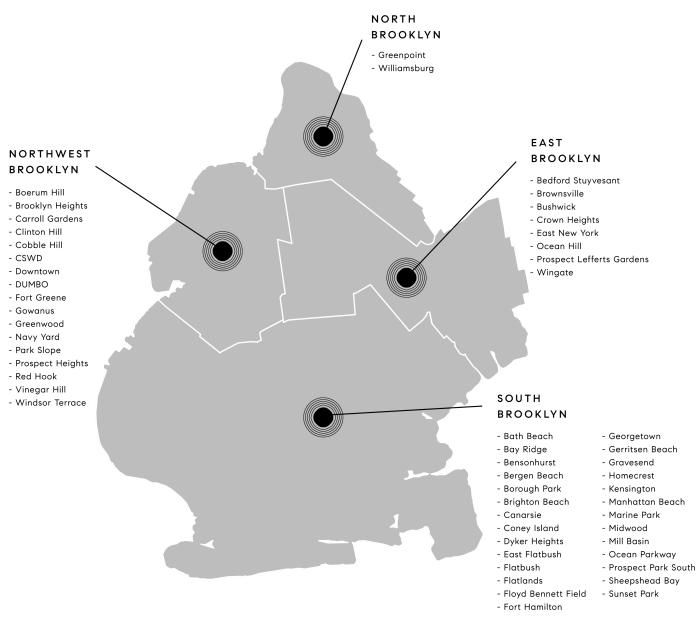
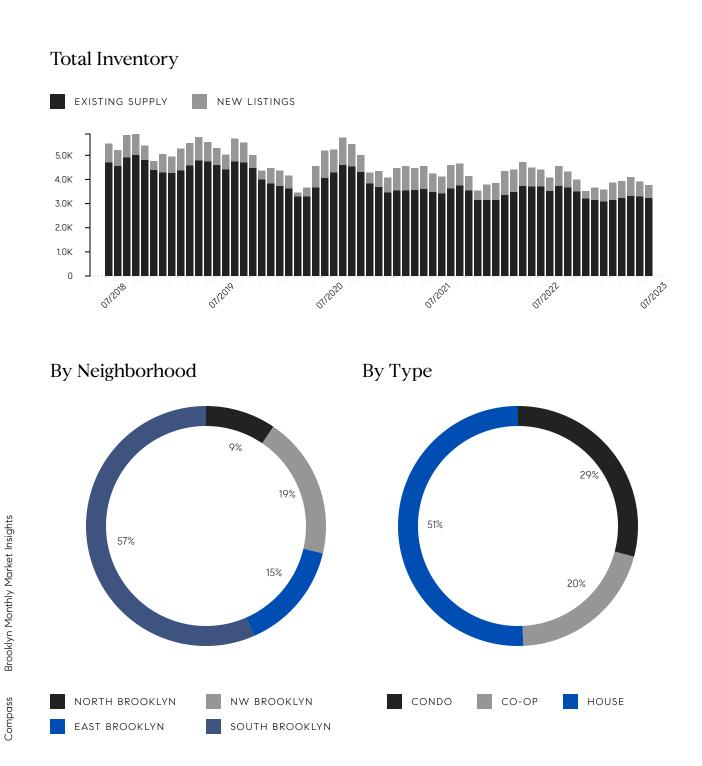


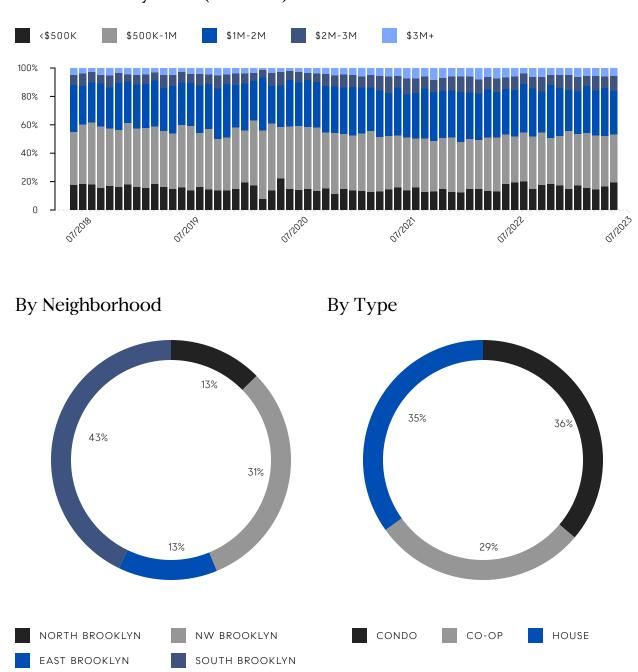
NEIGHBORHOOD MAP



INVENTORY



CONTRACTS SIGNED



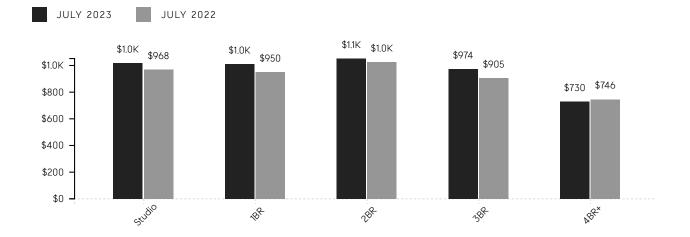
Market Share By Price (Last Ask)

Compass

Brooklyn Monthly Market Insights

OVERALL

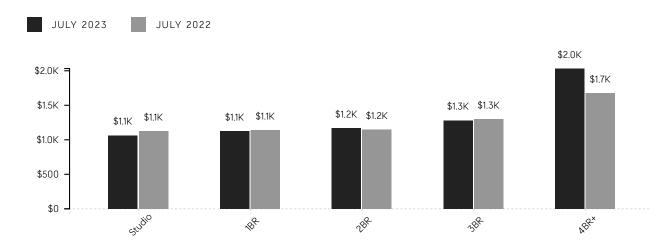
	JUL 2023	JUN 2023	% CHANGE	JUL 2022	% CHANGE
AVERAGE SALE PRICE	\$1,317,978	\$1,308,485	0.7%	\$1,256,176	4.9%
MEDIAN SALE PRICE	\$989,000	\$979,500	1.0%	\$990,000	-0.1%
AVERAGE PRICE PER SQUARE FOOT	\$930	\$861	8.0%	\$905	2.8%
AVERAGE DAYS ON MARKET	120	127	-5.5%	100	20.0%
AVERAGE DISCOUNT	3%	4%	-	2%	-
INVENTORY	3,252	3,294	-1.3%	3,708	-12.3%
CONTRACTS SIGNED	553	688	-19.6%	594	-6.9%



Average Price Per Square Foot

CONDOS

	JUL 2023	JUN 2023	% CHANGE	JUL 2022	% CHANGE
AVERAGE SALE PRICE	\$1,324,194	\$1,331,042	-0.5%	\$1,164,622	13.7%
MEDIAN SALE PRICE	\$987,702	\$965,451	2.3%	\$960,000	2.9%
AVERAGE PRICE PER SQUARE FOOT	\$1,199	\$1,198	0.1%	\$1,174	2.1%
AVERAGE DAYS ON MARKET	118	135	-12.6%	92	28.3%
AVERAGE DISCOUNT	2%	2%	-	0%	-
INVENTORY	947	971	-2.5%	1,214	-22.0%
CONTRACTS SIGNED	200	259	-22.8%	215	-7.0%

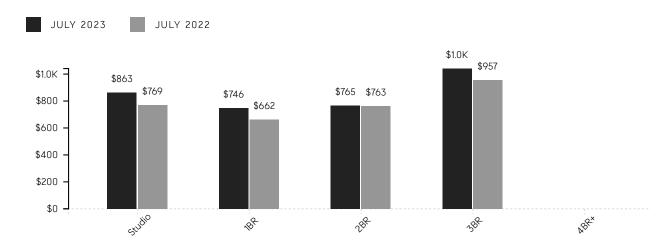


Average Price Per Square Foot

CO-OPS

	JUL 2023	JUN 2023	% CHANGE	JUL 2022	% CHANGE
AVERAGE SALE PRICE	\$736,498	\$684,356	7.6%	\$720,509	2.2%
MEDIAN SALE PRICE	\$581,500	\$500,000	16.3%	\$520,000	11.8%
AVERAGE PRICE PER SQUARE FOOT	\$780	\$722	8.0%	\$733	6.4%
AVERAGE DAYS ON MARKET	109	141	-22.7%	121	-9.9%
AVERAGE DISCOUNT	1%	4%	-	1%	-
INVENTORY	656	685	-4.2%	791	-17.1%
CONTRACTS SIGNED	160	169	-5.3%	163	-1.8%

Average Price Per Square Foot



HOUSES

	JUL 2023	JUN 2023	% CHANGE	JUL 2022	% CHANGE
AVERAGE SALE PRICE	\$1,607,139	\$1,531,677	4.9%	\$1,566,717	2.6%
MEDIAN SALE PRICE	\$1,300,000	\$1,200,000	8.3%	\$1,275,000	2.0%
AVERAGE PRICE PER SQUARE FOOT	\$702	\$646	8.7%	\$707	-0.7%
AVERAGE DAYS ON MARKET	130	111	17.1%	92	41.3%
AVERAGE DISCOUNT	6%	7%	-	4%	-
INVENTORY	1,649	1,638	0.7%	1,703	-3.2%
CONTRACTS SIGNED	193	260	-25.8%	216	-10.6%

08

COMPASS

 \sim \sim \sim \sim \sim / / / / / / / //// | | | | | / ------

Compass makes no representations or warranties, express or implied, with respect to future market conditions or prices of residential product at the time the subject property or any competitive property is complete and ready for occupancy or with respect to any report, study, finding, recommendation or other information provided by Compass herein. Moreover, no warranty, express or implied, is made or should be assumed regarding the accuracy, adequacy, completeness, legality, reliability, merchantability or fitness for a particular purpose of any information, in part or whole, contained herein. All material is presented with the understanding that Compass shall not be deemed to provide legal, accounting or other professional services. This is not intended to solicit the purchase or sale of any property. Any and all such warranties are hereby expressly disclaimed. Equal Housing Opportunity.

© Compass. All Rights Reserved. This information may not be copied, used or distributed without Compass' consent.